RATCHET LOOP STRAPS

USE GUIDE | 12' x 1" | 2-PACK

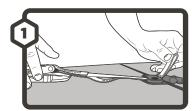
SAFE WORK LOAD: 400 LB | BREAK STRENGTH: 3,000 LB

INCLUDED PARTS: RATCHET X 2

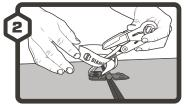


STRAP X 2

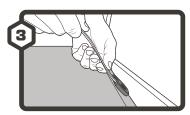




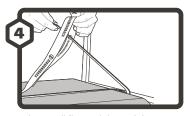
Begin by threading looped end of ratchet through anchor plate.



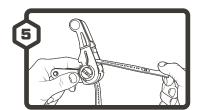
Then, pull the ratchet end through the looped end tight to form cinch at 1st anchor point.



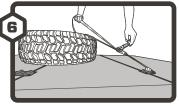
Feed the flat end of the strap through the next anchor plate.



Then, pull flat end through loop end of strap and pull tight to form cinch at 2nd anchor point.



Connect the ratchet to the strap by feeding the flat end of the strap through the ratchet cylinder core and back through the gate.



Finally, ratchet until snug on top of cargo.